CN21SO31 001 Attachment 2



Model:

WS-EUK03, WS-EUK04

Model: WS-EUK04




Photo 1. External view of the specimen




Photo 2. External view of the specimen

CN21SO31 001 Attachment 2



Model:




Photo 3. External view of the specimen




Photo 4. External view of the specimen

Report Number: CN21SO31 001 Attachment 2



Model:




Photo 5. External view of the specimen



Photo 6. External view of the specimen

CN21SO31 001 Attachment 2



Model:




Photo 7. Internal view of the specimen




Photo 8. Internal view of the specimen

CN21SO31 001 Attachment 2



Model:



Photo 9. Internal view of the specimen




Photo 10. Internal view of the specimen

CN21SO31 001 Attachment 2



Model:




Photo 11. Internal view of the specimen




Photo 12. Internal view of the specimen

CN21SO31 001 Attachment 2



TÜVRheinland®




Photo 13. Internal view of the specimen




Photo 14. Internal view of the specimen

CN21SO31 001 Attachment 2



Model:

WS-EUK03, WS-EUK04

Model: WS-EUK03




Photo 15. External view of the specimen




Photo 16. External view of the specimen

===== End of Report ======